
BLUE RIBBON DOWNS RACINO, WILL ROGERS DOWNS AND REMINGTON PARK

JANUARY 2009



Oklahoma State Auditor & Inspector OKLAHOMA HORSE RACING COMMISSION STATISTICAL REPORT OF GAMING OPERATIONS BLUE RIBBON DOWNS RACINO, WILL ROGERS DOWNS AND REMINGTON PARK JANUARY 2009

This publication is printed and issued by the State Auditor and Inspector as authorized by 3A O.S. 2001, § 261 *et seq.* and 74 O.S. 2001, § 3105(B). Fifteen copies have been prepared and distributed at a cost of \$81.95. Copies have been deposited with the Publications Clearinghouse of the Oklahoma Department of Libraries.



STATE AUDITOR AND INSPECTOR

MICHELLE R. DAY, ESO. Chief Deputy

2300 N. Lincoln Boulevard State Capitol, Room 100 Oklahoma City, OK 73105-4801 Phone (405) 521-3495 Fax (405) 521-3426 www.sai.ok.gov

February 13, 2009

TO THE MEMBERS OF THE OKLAHOMA HORSE RACING COMMISSION

Transmitted herewith is the Statistical Report of Gaming Operations for Blue Ribbon Downs Racino, Will Rogers Downs and Remington Park for the month of January 2009, which is the result of our monitoring and data accumulation.

We wish to take this opportunity to express our appreciation for the assistance and cooperation extended to our office during this time.

The Office of the State Auditor and Inspector is committed to serve the public interest by providing independent oversight by issuing reports that serve as a management tool to the state. Our goal is to ensure a government, which is accountable to the people of the State of Oklahoma.

Sincerely,

STEVE BURRAGE, CPA **STATE AUDITOR & INSPECTOR**

OKLAHOMA HORSE RACING COMMISSION STATISTICAL REPORT OF GAMING OPERATIONS BLUE RIBBON DOWNS RACINO, WILL ROGERS DOWNS AND REMINGTON PARK FOR THE MONTH OF JANUARY 2009

TABLE OF CONTENTS

PAGE

STATE AUDITOR AND INSPECTOR LETTER	4
STATISTICAL REPORT OF GAMING OPERATIONS	5

STATE AUDITOR AND INSPECTOR



MICHELLE R. DAY, ESQ. Chief Deputy

State Auditor

2300 N. Lincoln Boulevard State Capitol, Room 100 Oklahoma City, OK 73105-4801 Phone (405) 521-3495 Fax (405) 521-3426 www.sai.ok.gov

TO THE MEMBERS OF THE OKLAHOMA HORSE RACING COMMISSION

We compiled the information presented in this report from the statistical data obtained from the gaming vendors and licensees located at Blue Ribbon Downs Racino, Will Rogers Downs and Remington Park for the month of January 2009.

We were not engaged to perform an audit in accordance with generally accepted auditing standards, the objective of which would be the expression of an opinion on specified elements or accounts. Accordingly, we do not express such an opinion. This report relates only to the procedures specified above and does not extend to any financial statements of the racetracks or racinos taken as a whole.

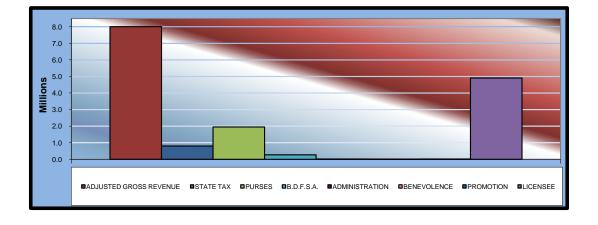
In planning and performing these procedures, we considered the internal control structure of the gaming departments; however, our procedures were substantially less in scope than the procedures we would have applied if we had been engaged to express an opinion on the internal controls. Accordingly, we do not express an opinion on their internal control structure.

Sincerely,

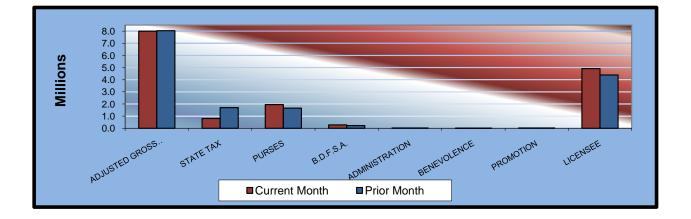
STEVE BURRAGE, CPA **STATE AUDITOR & INSPECTOR**

February 12, 2009

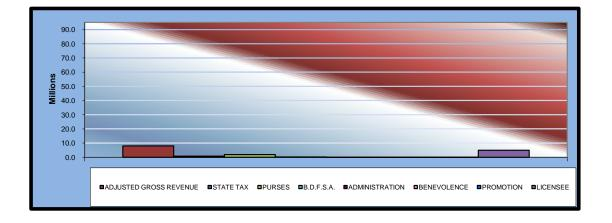
Gaming Days This Month Opening Date	<u>TOTAL</u> 93	BLUE RIBBON <u>DOWNS</u> 31 10/17/05	WILL ROGERS <u>DOWNS</u> 31 12/09/05	REMINGTON PARK 31 11/21/05
Adjusted Gross Revenue	<u>\$8,002,748.49</u>	<u>\$393,530.01</u>	<u>\$1,762,643.20</u>	<u>\$5,846,575.28</u>
State Tax				
Higher Education Trust Fund Education Reform	96,032.98 704,241.86	4,722.36 34,630.64	21,151.72 155,112.60	70,158.90 514,498.62
Purse Fund Purses				
Thoroughbred	960,194.66	37,852.67	172,518.71	749,823.28
Quarterhorse	865,836.33	39,180.84	175,493.17	651,162.32
Paint & Appaloosa	125,318.63	8,706.86	38,998.48	77,613.29
Breeding Development Fund		,	,	
Special Account				
Thoroughbred	131,372.24	5,312.66	20,821.22	105,238.36
Quarterhorse	140,224.40	3,984.49	17,846.76	118,393.15
Paint & Appaloosa	12,744.27	885.44	3,965.95	7,892.88
Administration				
Thoroughbred	11,195.55	442.72	1,982.97	8,769.86
Quarterhorse	10,318.57	442.72	1,982.97	7,892.88
Paint & Appaloosa	1,416.03	98.38	440.66	876.99
<u>Benevolence</u>				
Thoroughbred	5,597.78	221.36	991.49	4,384.93
Quarterhorse	5,159.29	221.36	991.49	3,946.44
Paint & Appaloosa	707.99	49.18	220.33	438.48
Promotions				
Thoroughbred	11,195.55	442.72	1,982.97	8,769.86
Quarterhorse	10,318.57	442.72	1,982.97	7,892.88
Paint & Appaloosa	1,416.03	98.38	440.66	876.99
Licensee	\$4,909,457.76	\$255,794.51	\$1,145,718.08	\$3,507,945.17



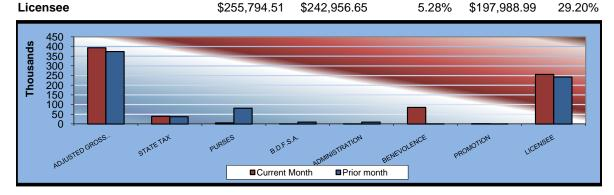
	<u>TOTAL</u>	PRIOR <u>MONTH</u>	% <u>CHANGE</u>	PRIOR <u>YEAR</u>	% <u>CHANGE</u>
Gaming Days	93	93	0.00%	93	0.00%
Opening Date					
Adjusted Gross Revenue	\$8,002,748.49	\$8,035,658.44	-0.41%	\$6,555,206.53	22.08%
State Tax					
Higher Education Trust Fund	96,032.98	204,137.99	-52.96%	78,662.48	22.08%
Education Reform	704,241.86	1,497,011.97	-52.96%	576,858.18	22.08%
Purse Fund					
Purses					
Thoroughbred	960,194.66	808,608.05	18.75%	764,501.57	25.60%
Quarterhorse	865,836.33	737,533.81	17.40%	707,375.91	22.40%
Paint & Appaloosa	125,318.63	112,397.53	11.50%	104,034.99	20.46%
Breeding Development Fund					
Special Account					
Thoroughbred	131,372.24	109,614.03	19.85%	123,903.85	6.03%
Quarterhorse	140,224.40	115,052.43	21.88%	113,277.03	23.79%
Paint & Appaloosa	12,744.27	11,430.25	11.50%	10,579.84	20.46%
Administration					
Thoroughbred	11,195.55	9,417.66	18.88%	9,111.84	22.87%
Quarterhorse	10,318.57	8,744.47	18.00%	8,416.95	22.59%
Paint & Appaloosa	1,416.03	1,270.03	11.50%	1,175.54	20.46%
<u>Benevolence</u>					
Thoroughbred	5,597.78	4,708.83	18.88%	4,555.93	22.87%
Quarterhorse	5,159.29	4,372.24	18.00%	4,208.48	22.59%
Paint & Appaloosa	707.99	635.01	11.49%	587.77	20.45%
Promotions					
Thoroughbred	11,195.55	9,417.66	18.88%	9,111.84	22.87%
Quarterhorse	10,318.57	8,744.47	18.00%	8,416.95	22.59%
Paint & Appaloosa	1,416.03	1,270.03	11.50%	1,175.54	20.46%
Licensee	\$4,909,457.76	\$4,391,291.98	11.80%	\$4,029,251.83	21.85%



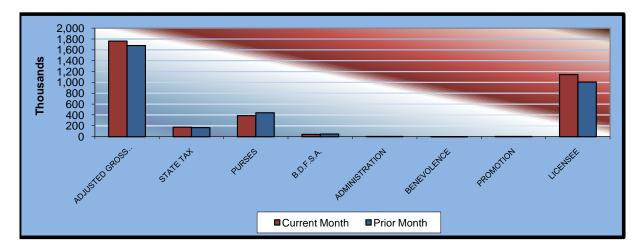
	TOTAL	BLUE RIBBON DOWNS	WILL ROGERS DOWNS	REMINGTON PARK
Gaming Days This Year	93	31	31	31
Opening Date		10/17/05	12/09/05	11/21/05
Adjusted Gross Revenue	<u>\$8,002,748.49</u>	<u>\$393,530.01</u>	<u>\$1,762,643.20</u>	<u>\$5,846,575.28</u>
State Tax				
Higher Education Trust Fund	96,032.98	4,722.36	21,151.72	70,158.90
Education Reform	704,241.86	34,630.64	155,112.60	514,498.62
Purse Fund Purses				
Thoroughbred	960,194.66	37,852.67	172,518.71	749,823.28
Quarterhorse	865,836.33	39,180.84	175,493.17	651,162.32
Paint & Appaloosa	125,318.63	8,706.86	38,998.48	77,613.29
Breeding Development Fund	120,010.00	0,700.00	00,000.10	11,010.20
Special Account				
Thoroughbred	131,372.24	5,312.66	20,821.22	105,238.36
Quarterhorse	140,224.40	3,984.49	17,846.76	118,393.15
Paint & Appaloosa	12,744.27	885.44	3,965.95	7,892.88
Administration				
Thoroughbred	11,195.55	442.72	1,982.97	8,769.86
Quarterhorse	10,318.57	442.72	1,982.97	7,892.88
Paint & Appaloosa	1,416.03	98.38	440.66	876.99
<u>Benevolence</u>				
Thoroughbred	5,597.78	221.36	991.49	4,384.93
Quarterhorse	5,159.29	221.36	991.49	3,946.44
Paint & Appaloosa	707.99	49.18	220.33	438.48
Promotions		440.70	4 000 07	0 700 00
Thoroughbred	11,195.55	442.72	1,982.97	8,769.86
Quarterhorse	10,318.57	442.72	1,982.97	7,892.88
Paint & Appaloosa	1,416.03	98.38	440.66	876.99
Licensee	\$4,909,457.78	\$255,794.53	\$1,145,718.08	\$3,507,945.17



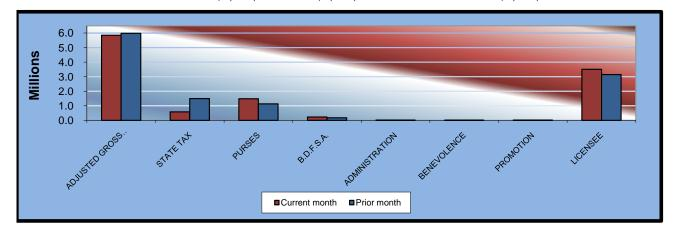
Blue Ribbon Downs	CURRENT <u>MONTH</u>	PRIOR <u>MONTH</u>	% <u>CHANGE</u>	JANUARY <u>2008</u>	% <u>CHANGE</u>
Gaming Days	31	31	0.00%	31	0.00%
Opening Date	10/17/2005				
Adjusted Gross Revenue	\$393,530.01	\$373,779.46	5.28%	\$304,598.46	29.20%
State Tax					
Higher Education Trust Fund	4,722.36	4,485.35	5.28%	3,655.18	29.20%
Education Reform	34,630.64	32,892.60	5.28%	26,804.67	29.20%
Purse Fund					
Purses					
Thoroughbred	37,852.67	35,952.92	5.28%	29,298.57	29.20%
Quarterhorse	39,180.84	37,214.42	5.28%	30,326.59	29.20%
Paint & Appaloosa	8,706.86	8,269.88	5.28%	6,739.24	29.20%
Breeding Development Fund					
Special Account					
Thoroughbred	5,312.66	5,046.02	5.28%	4,112.08	29.20%
Quarterhorse	3,984.49	3,784.52	5.28%	3,084.06	29.20%
Paint & Appaloosa	885.44	841.00	5.28%	685.35	29.20%
Administration					
Thoroughbred	442.72	420.50	5.28%	342.67	29.20%
Quarterhorse	442.72	420.50	5.28%	342.67	29.20%
Paint & Appaloosa	98.38	93.44	5.29%	76.15	29.19%
Benevolence					
Thoroughbred	221.36	210.25	5.28%	171.34	29.19%
Quarterhorse	221.36	210.25	5.28%	171.34	29.19%
Paint & Appaloosa	49.18	46.72	5.27%	38.07	29.18%
Promotions					
Thoroughbred	442.72	420.50	5.28%	342.67	29.20%
Quarterhorse	442.72	420.50	5.28%	342.67	29.20%
Paint & Appaloosa	98.38	93.44	5.29%	76.15	29.19%
		* • •• •=• •=	= 000/	* • • = • • • • • •	~~~~~

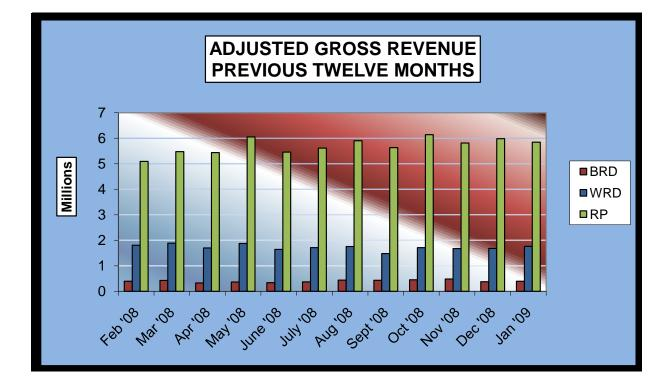


<u>Will Rogers Downs</u> Gaming Days	CURRENT MONTH 31	PRIOR <u>MONTH</u> 31	% <u>CHANGE</u> 0.00%	JANUARY <u>2008</u> 31	% <u>CHANGE</u> 0.00%
Opening Date	12/09/05				
Adjusted Gross Revenue	\$1,762,643.20	\$1,677,984.88	5.05%	\$1,617,959.89	8.94%
State Tax					
Higher Education Trust Fund	21,151.72	20,135.82	5.05%	19,415.52	8.94%
Education Reform	155,112.60	147,662.67	5.05%	142,380.47	8.94%
Purse Fund					
Purses					
Thoroughbred	172,518.71	197,079.32	-12.46%	141,065.88	22.30%
Quarterhorse	175,493.17	200,477.24	-12.46%	161,088.14	8.94%
Paint & Appaloosa	38,998.48	44,550.50	-12.46%	35,797.36	8.94%
Breeding Development Fund					
Special Account					
Thoroughbred	20,821.22	23,785.44	-12.46%	36,404.10	-42.81%
Quarterhorse	17,846.76	20,387.52	-12.46%	16,381.84	8.94%
Paint & Appaloosa	3,965.95	4,530.56	-12.46%	3,640.41	8.94%
Administration	4 000 07		10.100/		0.0404
Thoroughbred	1,982.97	2,265.28	-12.46%	1,820.20	8.94%
Quarterhorse	1,982.97	2,265.28	-12.46%	1,820.20	8.94%
Paint & Appaloosa	440.66	503.39	-12.46%	404.49	8.94%
Benevolence	004 40	4 400 04	40.400/	040.40	0.040/
Thoroughbred	991.49	1,132.64	-12.46%	910.10	8.94%
Quarterhorse	991.49	1,132.64	-12.46%	910.10	8.94%
Paint & Appaloosa	220.33	251.70	-12.46%	202.25	8.94%
Promotions The recurst based	4 000 07		40.400/	4 000 00	0.040/
Thoroughbred	1,982.97	2,265.28	-12.46%	1,820.20	8.94%
Quarterhorse	1,982.97	2,265.28	-12.46%	1,820.20	8.94%
Paint & Appaloosa	440.66	503.39	-12.46%	404.49	8.94%
Licensee	\$1,145,718.08	\$1,006,790.93	13.80%	\$1,051,673.93	8.94%



Remington Park	CURRENT MONTH	PRIOR MONTH	% <u>CHANGE</u>	JANUARY <u>2008</u>	% <u>CHANGE</u>
Gaming Days	31	31	0.00%	31	0.00%
Opening Date	11/21/05				
Adjusted Gross Revenue	\$5,846,575.28	\$5,983,894.10	-2.29%	\$4,632,648.18	26.20%
State Tax					
Higher Education Trust Fund	70,158.90	179,516.82	-60.92%	55,591.78	26.20%
Education Reform	514,498.62	1,316,456.70	-60.92%	407,673.04	26.20%
Purse Fund					
Purses					
Thoroughbred	749,823.28	575,575.81	30.27%	594,137.12	26.20%
Quarterhorse	651,162.32	499,842.15	30.27%	515,961.18	26.20%
Paint & Appaloosa	77,613.29	59,577.15	30.27%	61,498.39	26.20%
Breeding Development Fund	11,010.20	00,011110	00.2170	01,100.00	20.2070
Special Account					
Thoroughbred	105,238.36	80,782.57	30.27%	83,387.67	26.20%
Quarterhorse	118,393.15	90,880.39	30.27%	93,811.13	26.20%
Paint & Appaloosa	7,892.88	6,058.69	30.27%	6,254.08	26.20%
Administration	•	,		,	
Thoroughbred	8,769.86	6,731.88	30.27%	6,948.97	26.20%
Quarterhorse	7,892.88	6,058.69	30.27%	6,254.08	26.20%
Paint & Appaloosa	876.99	673.20	30.27%	694.90	26.20%
Benevolence					
Thoroughbred	4,384.93	3,365.94	30.27%	3,474.49	26.20%
Quarterhorse	3,946.44	3,029.35	30.27%	3,127.04	26.20%
Paint & Appaloosa	438.48	336.59	30.27%	347.45	26.20%
Promotions					
Thoroughbred	8,769.86	6,731.88	30.27%	6,948.97	26.20%
Quarterhorse	7,892.88	6,058.69	30.27%	6,254.08	26.20%
Paint & Appaloosa	876.99	673.20	30.27%	694.90	26.20%
Licensee	\$3,507,945.17	\$3,141,544.40	11.66%	\$2,779,588.91	26.20%







OFFICE OF THE STATE AUDITOR AND INSPECTOR 2300 N. LINCOLN BOULEVARD, ROOM 100 OKLAHOMA CITY, OK 73105-4896

WWW.SAI.OK.GOV